Los Angeles County Metropolitan Transportation Authority One Gateway Plaza 3rd Floor Board Room Los Angeles, CA



Board Report

File #: 2019-0067, File Type: Agreement

Agenda Number: 8.

FINANCE, BUDGET AND AUDIT COMMITTEE APRIL 17, 2019

SUBJECT: LEASE AGREEMENT WITH BLUM COURTYARD ASSOCIATES FOR THE LA METRO SYSTEM SECURITY AND LAW ENFORCEMENT OFFICE LOCATED AT 1300 W. OPTICAL DRIVE, AZUSA

ACTION: APPROVE RECOMMENDATIONS

RECOMMENDATION

AUTHORIZE the Chief Executive Officer (CEO) to execute a ten (10)-year lease agreement commencing August 1, 2019 with Blum Courtyard Associates ("Lessor") for the LA Metro System Security and Law Enforcement office located at 1300 W. Optical Drive in Azusa at a rate of \$40,010 per month with escalations of three percent (3%) annually for a total lease value of \$5,268,103 over the term.

<u>ISSUE</u>

The System Security and Law Enforcement (SSLE) Department has indicated a need for an additional presence of law enforcement for the eastern portions of the Gold Line. The proposed lease site will provide an operating base for law enforcement and is intended to meet the current need, as well as provide future capacity for SSLE as the Gold Line expands eastward through Irwindale/Azusa and on to Montclair in the coming years. The proposed site to be leased exceeds \$500,000 and five years and therefore requires board approval.

BACKGROUND

SSLE has contracted with the Los Angeles County Sheriff's Department (LASD) to provide security services at Metro rail stations and along rail lines. To minimize security response times occurring on Metro operating lines, SSLE and LASD have determined that an additional substation is needed along the eastern extent of Gold Line operations. Beginning in May of 2018, the Real Estate department began working with SSLE, LASD, and brokers to secure a space which is fitted to the required specifications for law enforcement operations.

DISCUSSION

Security and safety is a priority for Metro riders and staff. Metro Real Estate and SSLE believe this lease will provide a base of operations from which our SSLE resources can ensure *Metro's Customer*

Code of Conduct is fully enforceable and enhance the customer experience for all riders as the system expands and provides greater transit modality to all LA County residents.

The Real Estate department, working with SSLE and LASD, reviewed six sites, of which two sites became clearly the most practical for law enforcement operational needs and reasonably priced.

This proposed site is ideally situated within eyesight of the Gold Line Irwindale Station. LASD has noted that proximity to the 10 Freeway will further shorten response time to other nearby stations for interception of incidents occurring during operations. It will increase Metro security presence and provide for a foundation to grow Metro's SSLE services, as needed, alongside the opening of Gold Line stations east of its current terminus. Not establishing this security office will continue to expose Metro customers to longer delays when law enforcement is needed.

Working with brokers and comparable market data, Real Estate is of the opinion that the cost of the lease over the term of the agreement is of fair-market value. Real Estate negotiated a ten-year agreement with two options to extend by five years.

EQUITY PLATFORM

This project aligns to Metro's equity platform by addressing security issues for all customers of the agency and ensures law enforcement is stationed to respond to more communities.

DETERMINATION OF SAFETY IMPACT

Establishment of a Metro presence with law enforcement agencies along active Metro ROW will provide greater protection, safety, and security along the Gold Line operating corridor for Metro riders and operators.

FINANCIAL IMPACT

Approval of the lease with Blum Courtyard will cost a total of \$5,268,103 over the ten-year term of the agreement. This cost is inclusive of three-percent annual increases to the rent provided for in the terms and conditions of the agreement. The three-percent increase is comparably lower than the CPI 3.3% inflation as provided by the Bureau of Labor Statistics.

Impact to Budget

For the financial obligations related to the lease that will occur prior to July 2019, Real Estate will use funding provided in Project 306006 for eligible Bus and Rail operations expenditures. Real Estate has planned and submitted the cost of this lease as a part of its FY2020 in the Non-Departmental Real Estate Cost Center budget (0651) under the Gold Line Project 300055.

IMPLEMENTATION OF STRATEGIC PLAN GOALS

Increasing the security and safety of ridership and Metro operators will directly impact the agency's ability to deliver "outstanding trip experiences" for all and is therefore directly tied into *Strategic Plan*

Goal 2.

ALTERNATIVES CONSIDERED

The alternative is to not place the lease site at this location and select an alternative which would be less costly. However, when the cost-to-benefit analysis was performed, the savings provided by locating the site at an alternative location completely negated the benefit of having a site for SSLE on the Gold Line.

NEXT STEPS

Upon board authorization, Real Estate will finalize the lease agreement with Blum Courtyard, forward to County Counsel for approval review, and submit for execution by the CEO for a ten-year period. After the first ten-year period, Metro will reevaluate to determine if continuing the lease site is still within Metro's interest as it relates to operational concerns and financial constraints.

ATTACHMENTS

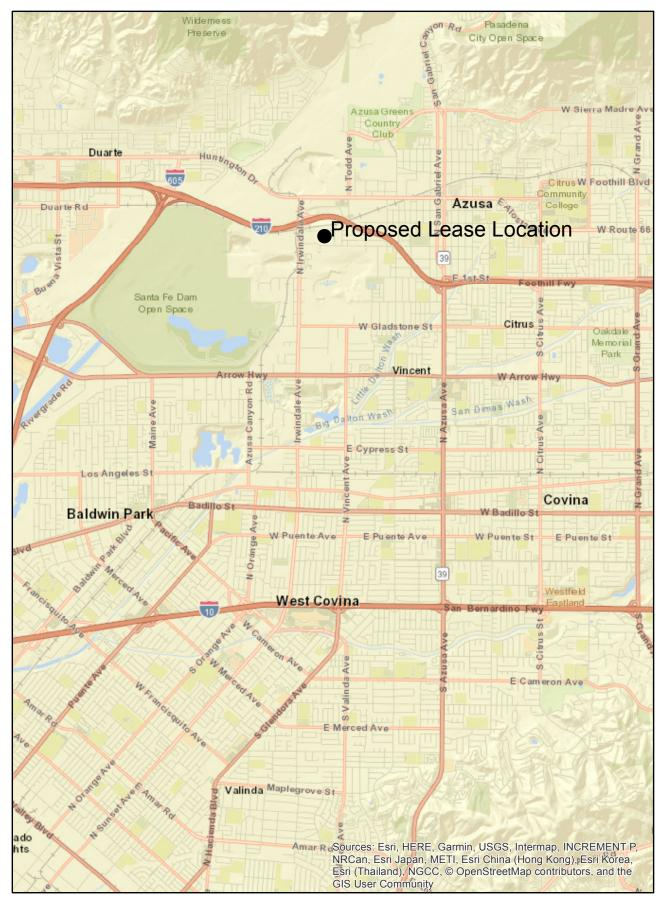
Attachment A - Lease Location and Plans Attachment B - Deal Points

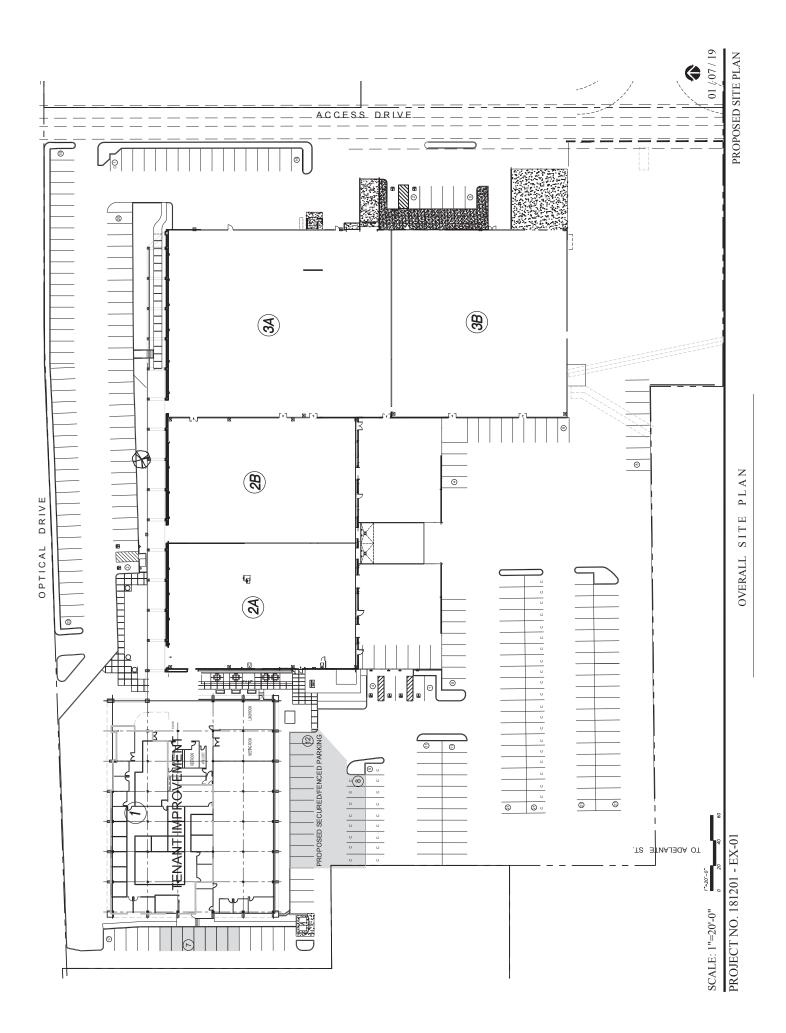
Prepared by: John Potts, DEO, Countywide Planning & Development, (213) 928-3397 Holly Rockwell, SEO, Countywide Planning and Development (213) 922-5585

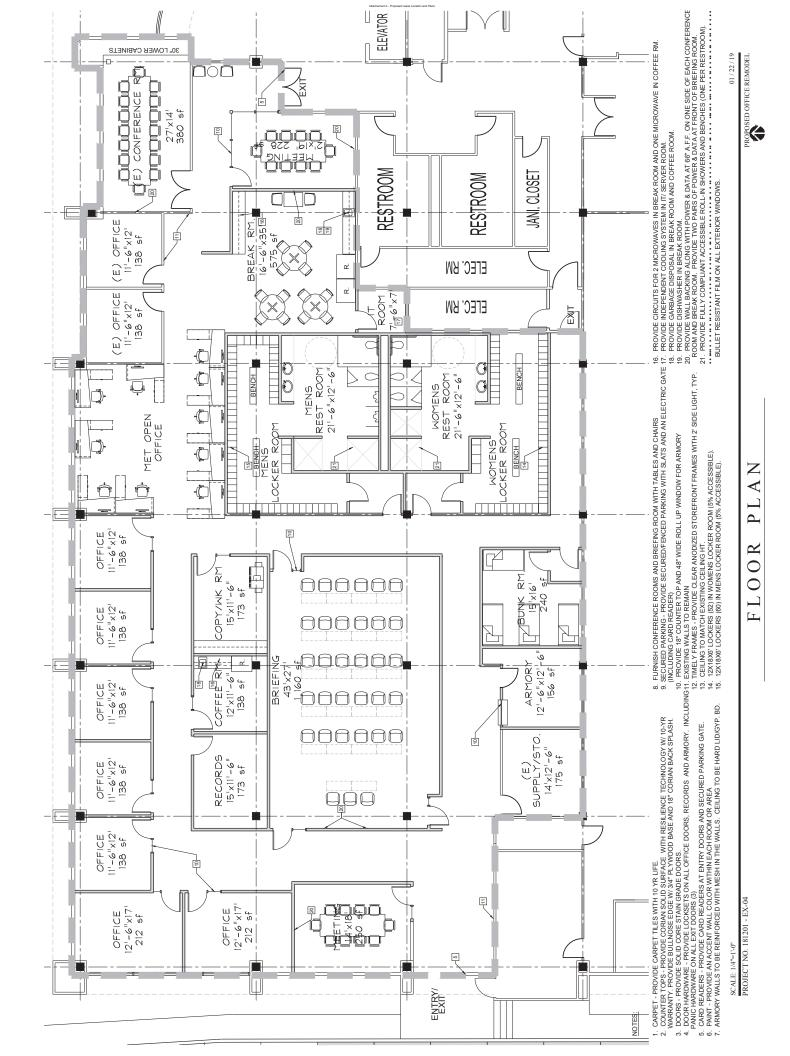
Reviewed by: Laurie Lombardi, Interim Chief Planning Officer, (213) 922-7077 Alex Z. Wiggins, Chief System Security and Law Enforcement Officer, (213) 922-4433

Phillip A. Washington Chief Executive Officer

Proposed SSLE Lease Location







New or renewal	New Lease
Landlord/Owner	Blum Courtyard Associates
Location	1300 Optical Drive, Irwindale, CA
Purpose	Operations facility for LA County Sheriff's Department in eastern extent of Goldline Operations under sponsorship of Metro's System Safety and Law Enforcement group.
Duration (note any extensions)	10-Years with two options to extend for five years. The total possible lease term would be 20-years.
Total Cost	\$5,268,103 over ten-year life for an average annual rent of \$526,810. This includes year-over-year increases of three percent.
Early Termination Clauses	None.
Determination of Lease Value	Market data provided by professional broker, Colliers International.
Background with this Landlord	None. This will be the first transaction with the landlord/owner, Blum Courtyard Associates.
Special Provisions	None.